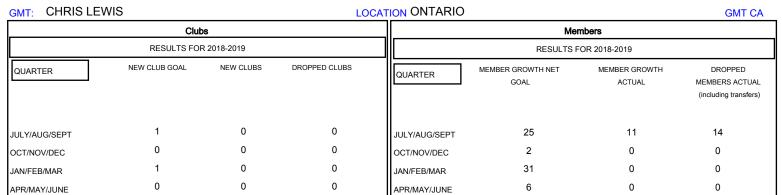
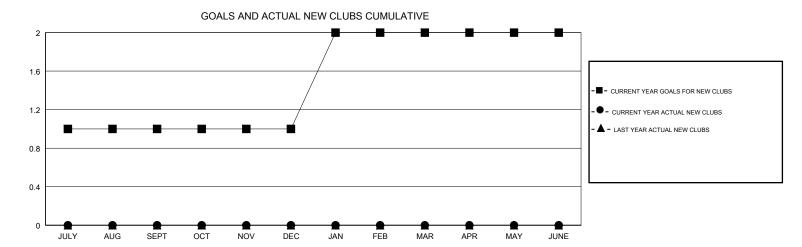


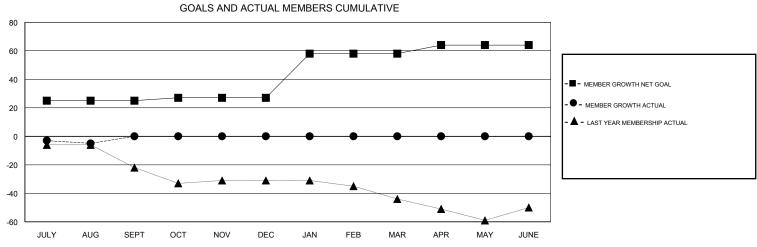
## MONTHLY MEMBERSHIP PROGRESS REPORT

## District A 5

Results as of: 08/31/2018







| DROPPED CLUBS: 0  DROPPED MEMBERS |    | 4 CLUBS OF 53 ADDED 1 OR MORE NEW MEMBERS  | GENDER DISTRIBUTION  MALE 707 (58.19%)  FEMALE 508 (41.81%)  Women Percentage Fiscal Year Goal: 48% |     |
|-----------------------------------|----|--|---|-----|
| DECEASED                          | 1  | CLICK HERE FOR CUMULATIVE  MEMBERSHIP DATA | TOTAL FAMILY UNIT MEMBERS 2   | 222 |
| CLUB CANCELLED                    | 0  |  |   | 110 |
| OTHER                             | 13 |  | FAMILY MEMBERS PAYING HALF  DUES  1   | 112 |
| TOTAL                             | 14 |  |   |     |